

Guidelines for the AF ENI Call

A stream of cooperation



Introduction

The submission of Application Form (AF) is mandatory for applying for funding within the ENI Call for Proposals (CfP) of the Danube Transnational Programme (DTP).

The Application Pack for the ENI CfP consists of:

- > DTP Cooperation Programme (DTP CP)
- Call Announcement
- > Applicants Manual ENI call for propoals (AM ENI), 2022
- ➢ Guidelines for the AF
- Partnership Agreement (PA) template
- State Aid Declaration
- > Declaration of pre-financing and co-financing statement
- > Declaration of International Organisations
- > Declaration of Interest for Associated Strategic Partner
- Subsidy Contract (SC) template

Before filling in the AF in the DTP electronic Monitoring System (eMS), it is very important for the applicants to carefully read the DTP CP and all the documents in the Application Pack.

The DTP CP is the most important reference document concerning, amongst others, objectives and intervention logic of the DTP.

The AM ENI provides useful information and guidance regarding the eligibility of partners and expenditure, framework of the ENI call, the assessment and selection criteria, as well as information on how to develop a transnational project proposal.

The CfP announcement offers specific information in relation to the ENI CfP, such as deadlines, restrictions and/or requirements.

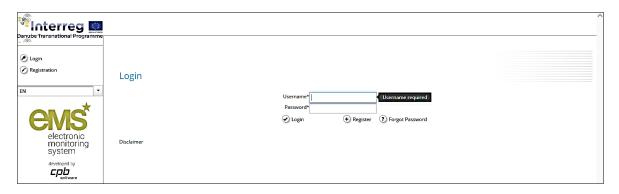
The Guidelines for the AF is intended to support the applicants in filling the AF, considering both the content as well as formal and technical requirements.



eMS technical requirements

eMS is a web application that can be used with any up-to-date browser like Mozilla Firefox, Google Chrome, Microsoft Edge, Internet Explorer or Safari. For technical reasons, eMS only supports the latest version of these browsers.

The applicants can access eMS through the link provided in the Call Announcement or on the <u>DTP website</u> and is requested to register before logging in.



The user has to select a **password with a length of at least 8 characters, containing lower case letters, capital letters and digits.** Registration is to be finalised by clicking on the link sent automatically by the system (please check your Spam folder, if necessary).

 Login Registration 	Registration	
	Description Username	
EN	Email *	
	Password *	
ems [*]	Password Again * Firstname *	
electronic	Lastname *	
electronic monitoring system	Title	
developed by	Language EN V	
		1
INTERACT	Register	



Applying for the ENI CfP in eMS

This chapter provides a comprehensive overview on how to fill in all applicable parts of the AF.

Before starting filling in the AF, please carefully consider the following:

- AFs shall be submitted within the deadline indicated in the Call Announcement. Applicants are advised not to submit the AF at the very last moment as the eMS system may not be able to process a high number of submissions in a short time, thus causing delays resulting in late submission, i.e. after the set deadline.
- Only the AFs submitted through the eMS in accordance with these Guidelines shall be considered for assessment.
- > Only **AFs written in English** shall be considered for assessment.
- The partnership consists of at least 2 project partners (PPs), out of which one, the LP, should be from an EU Member State of the DTP programme area and one from Moldova or Ukraine, depending which country is addressed by the project. Additionally the partnership can involve up to 2 ERDF PPs and up to 4 ENI PPs coming from the UA or MD depending which country the project is addressed to (in conclusion in total maximum: 3 ERDF and 5 ENI PPs can be involved).
- > The Lead Applicant fulfils the **LA eligibility requirements**.
- > At least **3 joint cooperation levels** are indicated.
- > There is **no limitation for including new ASPs**.
- > The Partnership Agreement is complete and signed by all directly financed partners.
- > The ERDF/ENI financed partner fulfils the requirement set in the Applicants Manual.
- The documents (Declaration of co-financing, State Aid declaration, Declaration for International organisations,) are filled in and signed by the partner.
- > The document (ASP declaration) is filled in and signed by the ASP.
- The maximum number of characters allowed in each text box of the EoI is indicated by the system (i.e. ca. 2,000 characters in all description fields).



While filling in the AF, always remember to press the "Save" button (either in the left-side menu or at the bottom of the page) before leaving a section.

ATTENTION: when filling in the application form the following aspects have to be considered:

The eMS does not provide any warning or request of confirmation before leaving a section of the application form or before logging out. Always remember to save the data before leaving a section in the application form (*Save* button)

on upper left corner or at the bottom of the page), otherwise data will be lost! Please note that saved data is always signaled by a green-highlighted message in the upper-right corner.

- When filling in the text fields, please remember to regularly save data, in order to avoid losing data in case of interruptions of the internet connection or other technical issues.
- Do not use the "Enter" key in the forms as it may lead to unexpected results. Always use the commands provided by the eMS interface.

The lead applicant can give editing rights to some sections of the AF to other users (namely, the project partners). These have to be registered in the system before and provide the Lead Applicant with their username. The Lead Applicant can then add new users in the "User Management" section (see screenshot of project menu below). Users can be granted either read-only rights ("add for reading"), or edit and add data rights ("add for modification").



General	Project Summary Partner Project Summary	oject Description $>$ Workplan $>$	Project Budget > Project Budget (Overview Attachments
 Save As Pdf File Check Saved Project 	User Project Mapping			
Generated Files Project History	New User	Assigned User		
Attachments			14 44 1 BD BT	
 A) User Management Bookmark Project 		User Name SENEapp	Role	Option
C Toggle Tree	Add For Reading Add For Modification	scheoly	ie ee 1 bo bi	
Contacts Help				
• Exit				
Management				
) Logout				
, robout				
•				

The user accounts created to draft and submit the application will be available until the deadline of the call.

In case the project is selected for funding, a new set of privileges will be created for every project partner.

ATTENTION: Different users can work in parallel (at the same time) on the same application form. When working in parallel, users have to make sure though that they are not working in the same section or sub-section (in case that the section is divided).

Please, note that only the Lead Applicant has the role to submit the AF.

Please, note that you can create a pdf file of the application form at any time of its development

by pressing the button in the project menu section "General/Save as pdf file" ^(a) Save As Pdf File (see screenshot of project menu above). You will find the created pdf file(s) in the Personal menu in the section "Generated files".

Dashboard
 Generated Files



ATTENTION: Please, note that the generation of a pdf might require some time and consequently the pdf of the application form will appear in the file browser only after a certain time. Please, wait until the pdf is available and do not press the "save as pdf file" button repeatedly, since this might slow down the eMS. In order to see the pdf file, please press refresh button available in the file browser section.

	Generated Files				×	
Project Summ	Filename ¢	Туре	Size 0	Last Change •	۲	t Budget Overview Attachments
Project Sumn	AF DTP72 TEST 20170919 090000.pdf	File	106.71 KByte	19.09.2017 09:00:00		
Project Identific	AF DTP72 TEST 20170919 090000.html	File	34.01 KByte	19.09.2017 09:00:00		
Programme Priority	AF DTP17 DTP1-467-2.2 - ART NOUVEAU 20170912 090101.pdf	File	1.06 MByte	12.09.2017 09:01:02		
P4: Well governed Dani Project Acronym	AF DTP17 DTP1-467-2.2 - ART NOUVEAU 20170912 090100.html	File	1.64 MByte	12.09.2017 09:01:00		eMS Project Number
TEST	AF DTP17 DTP1-1-467-2.2 - ART NOUVEAU 20170609 114401.pdf	File	1.01 MByte	03.08.2017 12:55:46		DTP72
	AF DTP17 DTP1-1-467-2.2 - ART NOUVEAU 20170609 114301.html	File	1.38 MByte	03.08.2017 12:55:46		Remaining
Project Duration	AF DTP17 DTP1-1-467-2.2 - ART NOUVEAU 20170609 114302.pdf	File	1.01 MByte	03.08.2017		
12 Month 0 Days	AF DTP17 DTP1-1-467-2.2 - ART NOUVEAU 20170609 114400.html	File	1.38 MByte	03.08.2017 12:55:46		
USDR Priority Area ar	AF DTP17 DTP1-1-467-2.2 - ART NOUVEAU 20170609 114800.html	File	1.38 MByte	03.08.2017 12:55:46		
	AF DTP17 DTP1-1-467-2.2 - ART NOUVEAU 20170609 114801.pdf	File	1.01 MByte	03.08.2017 12:55:46		
Summary of the	Refresh List Download Selected Files					

I. Automatic checks of the application form

Once the application form is at an advanced stage, but well before its final submission, it is recommended to perform the automatic checks on the correctness of data entered into the application form. This check is done by pressing the "*Check Saved Project*" button in the project menu on the left.



Successfully Checked							×
Project Summary	artner	Project Desc	ription 🔰 Workpla	n 🔰 Project Budge	t 🔰 Project Budg	et Overview Attachments	
Project Summany							
Project Summary							
Project Identification							
Programme Priority		Specific Objective					
P4: Well governed Danube region	•	SO 4.2 Support to th	e governance and implementat	ion of the EUSDR	•		
Project Acronym		Project Title				eMS Project Number	
TEST		Lorem ipsum				DTP72	
					1989 Characters Remaining		
					-		
Project Duration	Start Da	ite	End Date				
12 Month 0 Days	01.10.2	2018	30.09.2019				
EUSDR Priority Area and topic of the p	roject						
				_			

If all automatic checks are successfully passed, the message "Successfully Checked" will be displayed. In case of automatic checks showing deficiencies, the system indicates these in an error message on top of the page and the partnership can amend the application form accordingly.

Austria-Hungary 2014-2020	APPTEST DTF	2596 Application	form version 1 (Show M	More Application Form	Welcome Simona Ene App!
SAVE	Partner contributi	ons of partner 'AAABB	" Do not match the target value		×
	Project Summa	ry > Partner	Project Description	Workplan Project Budget Pr	oject Budget Overview > Attachments
neral		ĩ. d.			
Save As Pdf File	Budget For Par	ther 1 - AAAF	2R (I D)		
Check Saved Project	budgettorta				
Generated Files	Budget Flatrates				
Attachments	5				
User Management	Budget Flatrate				
Bookmark Project	Recalculate Budget				
Toggle Tree	C necondice budget				
) Help	Budget budgetlir	e - period			
			nt Sum		
Exit		Wp M - Manageme			
) Exit	Budgetline Staff costs	Wp M - Manageme			
	Budgetline	€ 8,50			
Exit oplication And Contract anagement	Budgetline Staff costs Office and	 € 8,50 € 8 	0.00 € 8,500.00		
Exit pplication And Contract lanagement	Budgetline Staff costs Office and administration Travel and	 €8,50 € € € 	0.00 € 8,500.00 0.00 € 0.00		
Exit oplication And Contract anagement	Budgetline Staff costs Office and administration Travel and accomodation External expertise	 	0.00 € 8,500.00 0.00 € 0.00 0.00 € 0.00		
) Exit pplication And Contract lanagement ogout	Budgetline Staff costs Office and administration Travel and accomodation External expertise and services	Ø € 8,50 Ø € 1 Ø € 1 Ø € 1 Ø € 1 Ø € 1	0.00 € 8,500.00 0.00 € 0.00 0.00 € 0.00		



Section 1: Project Summary

Programme Priority and **Programme Specific Objective** are already in the system.

This section further contains general information about the project proposal, such as **project acronym and title**, **name of the Lead Applicant**.

Project summary: Applicants shall provide a short but comprehensive overview of the project by describing the specific objectives of the project, the outputs and project main result, as well as the (core) activities corresponding for the selected work package to be addressed by the ENI project. When filling in this section, Applicants are expected to focus on the most relevant aspects of the project, providing concrete and qualitative information in an eloquent and expressive manner, thus producing an article-like summary suitable also for publishing (e.g. on project's or programme's website).

Project duration shall be inserted by selecting month and year from the calendar, considering the actual implementation period from the project start. When defining the project duration in eMS, please ensure that the project starts on the 1st May 2022 earliest and ends on 30 June 2023. The number of months is automatically calculated. The eMS project number is automatically set by the system.

After finalising filling in the data please press **Create button** in order to create the project.

Programme co-financing and project main outputs tables are automatically displayed by the system based on the information provided in the following sections.

Partner Arronym Country ERDF ERDF francinggercent Percentage of Total ERDF Public Contribution Total Public Contribution Private Contribution Total Public Contribution Private Contribution Private Contrib		Partner	•	Pr	ogramme Co-financ	ing			Contribution			
Lorem (pum) (pum) 2. Lorem (pum) AA OSTERREICH (€ 2,725.00) € 2,725.00 (€ 5,875.00) 50.00 % 31.68 % € 0.00 € 0.01.1 E 0.00	Partner	Acronym	Country	ERDF	ERDF Co- Financing(percent)	Percentage Of Total ERDF	Automatic Public	Public own	Total Public	Private Contribution	Total Contribution	Total Elig
Lorem (psum) BBB OSTERREICH Sub-total For Partners Inside € 5,875.00 50.00 % 68.31 % € 0.00	Lorem	ААА	ÖSTERREICH	€ 2,725.00	50.00 %	31.68 %	€ 0.00	€ 0.00	€ 0.00	€ 0.00	€ 2,725.00	€5,
Sub-total For Partners Dutside C 0.00 0.00 % C 0.00 C 0.00 <td>Lorem</td> <td>BBB</td> <td>ÖSTERREICH</td> <td>€ 5,875.00</td> <td>50.00 %</td> <td>68.31 %</td> <td>€ 0.00</td> <td>€ 0.00</td> <td>€ 0.00</td> <td>€ 0.00</td> <td>€ 5,875.00</td> <td>€11,3</td>	Lorem	BBB	ÖSTERREICH	€ 5,875.00	50.00 %	68.31 %	€ 0.00	€ 0.00	€ 0.00	€ 0.00	€ 5,875.00	€11,3
Tetal C 8,600.00 100.00% C 0.00 C 0.00 C 0.00 C 0.00 C 17.2 C Export 100.00% C 0.00 C 0.00 C 0.00 C 0.00 C 17.2 Project Main Outputs Project Main Output Indicators Project Output Indicators Measument Unit Project Main Output Quantification Target Project Main Output Mumber of EUSDR Priority Areas 0.0 0.11.1 Project Main Output Title	Sub-tota	For Partners	Inside	€ 8,600.00		100.00 %	€ 0.00	€ 0.00	€ 0.00	€ 0.00	€ 8,600.00	€ 17,2
© Export Project Main Outputs Programme Output Indicators Project Output Indicator Targets Unit Unit Project Main Output Quantification Project Main Output Number Project Main Output Target 0.00 0.11.1	Sub-tota	For Partners	Outside	€ 0.00	-	0.00 %	€ 0.00	€ 0.00	€ 0.00	€ 0.00	€ 0.00	
Project Main Outputs Programme Output Indicators Project Output Indicators Measurment Unit Project Main Output Quantification Target Project Main Output Quantification Target Project Main Output Quantification Number Project Main Output Quantification Number Project Main Output Quantification Number Project Main Output Quantification Number Project Main Output Number Project Main Output Number	Total			€ 8,600.00	-	100.00%	€ 0.00	€ 0.00	€ 0.00	€ 0.00	€ 8,600.00	€ 17,2
P29 Number of EUSDR Priority Areas 0.0 Number 0.00 0.11.1	Project	Main Outp	outs									
financed uu numer 0.00 0.71.1		manana Outo	ut Indicators	Project Ou	itput Indicator argets	Measurment Unit	Project Main O	utput Quantificat Target	on Proje	ect Main Output Number	Project Mai Title	n Output e
Save	Prog	siamine outp										
	P29 Num	ber of EUSDR P			P	lumber	0.00		0.T1.1			
	P29 Num financed	ber of EUSDR P			1	lumber	0.00		0.71.1			



Section 2: Partner

In this section, the applicants shall add all project partners (LP and [ERDF, ENI] PPs – *New Partner*; ASPs – *New Associated Partner*) by clicking the "new Partner", or "new associated partner" button and then fill in requested data for each of them.

SAVE	Project Sum Attachments		ect Description $>$ Workplan $>$ Pr	oject Budge	t > Project Budg	et Overvie	w	
General	Partner List	·						
 Save Phase1 As Pdf File Check Saved Project 	Number	Name	Country	Inside DTP area	Acronym	Role	Associated To	View Partner
Generated Files	No Data Found							
Attachments User Management Bookmark Project	New Partner	New Associated Partner						

When a new partner is added, the applicants shall first select its role: either LP or PP.

SAVE	Project Summary Partner Project Description Workplan Project Budget Project Budget Overview Attachments	
General Save Phase1 As Pdf File Check Saved Project Generated Files Attachments	Lead Partner 1 Partner Role In The Project Lead Partner Project Partner Official Name in English Official Name in English	< Jing <
 User Management Bookmark Project 	2000 Characters Remain	ning

Applicants are requested to enter the project partners in the following **order**: LP, ERDF PPs, ENI MD PPs / ENI UA PPs, ASPs.

Besides selecting partner's role (LP or PP as applicable), for ERDF, ENI PPs following information shall be filled in: full name in original language and official name in English, the acronym and department (if applicable).

In case the LA decides to choose a content LP among the ENI PPs then CLP shall be indicated next to the selected ENI PP (this is not clear where exactly to be indicated!!! I would propose for the "acronym" section).

Address details (NUTS- from the drop-down list, street, house number, postal code, city, and homepage) shall be inserted in the corresponding fields.

Applicants shall insert LP, ERDF PP*n*, ENI MD PP*n*, ENI UA PP*n* **before** the acronym of each partner, as applicable (e.g. ERDF PP2 - DELTA).

In the legal and financial information, applicants shall

select from the drop-down list the appropriate type of partner and the legal status, select profit or non-profit as applicable, select the co-financing source from the drop-down list (ERDF, ENI)



and enter the co-financing rate, i.e. 85%. Additionally, the national tax number shall be inserted and information about VAT recovery (yes, no or partially) shall be given. In case "partially" is selected, an explanation shall be provided in the newly opened text box.

system develoed ay Destroare INTERACE	Legal And Financial Information Type Of Partner Legal Status Co-financing source public Ucal public authority Profit Co-financing profit Max 85.00 %
* * * * European Regional Development Field 4,1.1b	Recover Vat Recover Vat Description National Tax Number partly

Finally, title, first and last name, email and phone number of the legal representative and of the contact person for the project shall be inserted.

Relevance of the partner: The Applicants shall provide a description of the <u>relevance</u> and <u>thematic and territorial competence</u> of the LP/ PPs organisation in view of the project topic and of the <u>specific role</u> in the project.

PPs' internal organisation for implementing effective public procurements: In this section, the Applicants shall describe the internal process and tools that ensure smooth implementation of public procurements in line with the timeframe of the project. Furthermore LA shall highlight which partners have substantial procurements budgets and how these partners are ensuring their implementation.

Applicants shall insert ASP*n* **before** the name in original language of the partner, as applicable. For the ASPs, the following information shall be inserted: full name in original language, official name in English, address details, contact details of the legal representative and the contact person. Additionally, the sponsoring PP shall be selected from the drop-down list under "Associated to

Partner" and the role of the ASP shall be described in the corresponding text box.

The applicants shall save inserted PP / ASP by pressing the "Save" button before leaving the page of the PP / ASP. In case needed, inserted PP / ASP can also be deleted by pressing the "Remove partner" button.

In case of ASPs, in the section **ASP role in the project** the description of the Involvement of the Partner in the Project and location of the activities shall be provided. Applicants shall describe the role of ASP within the project by stressing the importance of its contribution to the project activities and results. The actual added value to be brought by the participation of the ASP in the project should be described in relation to the specific project activities in which the ASP will be involved and the corresponding outputs. Finally, Applicants are requested to describe the **activities** the ASP is to be involved in within the project. They also have to specify the **location of the activities**.

Organisational and territorial benefit: In this section, the Applicants shall describe the benefits for the ASP organisation and for the territory represented in the project as a result of



the transnational cooperation. Applicants shall highlight the changes which are expected to occur in the long run in the territory represented by the ASP.

Logout	NUTS 2		Postal Lode	City	
	Moravskoslezsko (CZ08)		·		
	NUTS 3				
	Moravskoslezský kraj (CZ080)				
	indication and a second				
	Logal Baprocentative		Contact Person		
electronic monitoring system	Legal Representative		Contact Person		
system	Title		Title		
developed by	Mr		Mr	•	
	First Name	Last Name	First Name	Last Name	
software					
NTERACT	E-mail Address	Telephone	E-mail Address	Telephone	
	E-mail Address	relephone	E-mail Address	Telephone	
** **					
÷ ÷					
* *	Role		Organisational and territ	orial benefit	
***	Hole		ore abadonarana certa	ional benefic	
ropean Regional Development Fund	Partners Role In The Project		How is the Organisation and the re	lated Territory benefiting from Participating in th	his Project and (only for
4_1.1b			ASPs) location of ASP activities		
			Step2		
/		200	Characters temaining		
(
(
(2 to Characters Remaining
(Characters Remaining
(Remove Partner				240 Characters Remaining
(Remove Partner				200 Characters Remaining
(A Characters Remaining
(Remove Partner Save				and Characters Remaining
(rt Characters Remaining
(o Characters Remaining
(Characters Remaining

Section 3- PROJECT DESCRIPTION

This section includes 3 sub-sections: **Project relevance**, **Project focus** and **Project Context**.

Project relevance

Territorial needs and challenges: The Applicants shall provide a comprehensive description of the main features of the territories involved and their needs and challenge in terms of strengthening their capacity for participation in transnational projects relevant for the Danube Region, underlining the current situation <u>in the involved territories</u>, the status of the issue and the <u>specific necessities</u>, what is concretely needed to be tackled, improved or changed at transnational level by the partnership as well as a short outline of the project activities through which the identified needs and challenges will be addressed.

<u>Cooperation criteria:</u> according to Art. 12(4) of Regulation 1299/2013, partners shall cooperate in the development and implementation of projects and additionally in the staffing or financing of projects. Therefore, **Applicants shall choose the development and implementation as they are mandatory and one or both among joint staffing and joint financing**. Failure in doing so will result in the rejection of the proposal.



oint deve			
		MANDATORY	
pint imp			
		MANDATORY	
bint staffing	<i>i</i>	2000 Characters Remaining	
int financing		2000 Characters Remaining	

For a better understanding of the levels of cooperation, Applicants shall consider the following explanations:

- Joint development means that the project must be developed by representatives of all partner organisations. Therefore, the project proposal must clearly integrate their ideas, priorities and actions. The Lead Applicant is the coordinator of this process and the other partners should be involved in the project design process from an early stage.
- Joint implementation means that activities must be carried out and commonly implemented as opposed to parallel actions. Clear content-wise links between the activities implemented in each participant country and regular contact between the partners should be demonstrated. The Lead Partner is responsible for ensuring that activities are properly coordinated, that schedules are kept and that the appropriate quality level is achieved.
- Joint staffing means that representatives from each participant country should work together on the project. Partners should not merely carry out activities in parallel without coordination and exchange. The project manager appointed by the LP organisation has overall responsibility for project activities. The Lead Partner team is the core project staff, but project partners should also assign staff according to their responsibilities within the project.
- Joint financing means that there will be <u>only one subsidy contract per project</u> and therefore <u>one joint project budget</u>. The budget should be divided between partners according to the activities they will carry out. Also, there is only one project bank account (held by the Lead Partner) and payments are made from the Programme to this account. The Lead Partner is responsible for the administration and distribution of the received



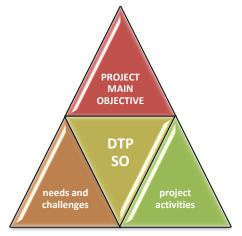
EU funds and for accounting for their use. Co-funding is provided by all partners and it illustrates the commitment of each partner to the joint project.

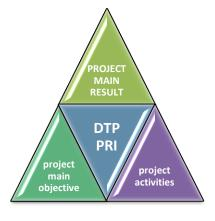
Project focus

This sub-section constitutes the core part of the project's **intervention logic** and, therefore, special attention should be paid when defining its main elements. Please read the respective section of the Applicants Manual how to develop the project intervention logic appropriately!

The project's intervention logic will be further complemented by the project activities and outputs to be described under the Work Package (WP).

First, the applicants shall include the **project's main objective as defined in the Applicants Manual**. The description on how it contributes to the achievement of the selected Programme Specific Objective (SO) should be added. Furthermore, there should be a clear connection between the project's main objective, the identified needs and challenges in the addressed area and the proposed activities.





Applicants shall then define the **project's main result**. It should be clearly defined, highlighting how and to what extent it contributes to the corresponding Programme Result Indicator. The project's main result should be coherent with the project's main objective and there should be clear evidence that it can be reached by implementing the planned activities. Contribution of the project's main result to the Programme Result Indicator has to be quantified (e.g. percentage) considering SMART criteria (i.e. Specific, Measurable, Achievable, Relevant, Time-bound). However,

given their absolute character, quality-type project results are excluded from quantification.

The last step is to choose (title) and describe up the contribution of the project to the two **project's specific objectives defined in the Applicants Manual and Call announcement**. There should be clear evidence that they will contribute to the achievement of the project's main objective.

Project main objective



Project context

Policy and Strategic background:

The Applicants shall briefly describe the link between the project proposal and a relevant EU, national or regional policy or strategy, by highlighting the <u>contribution</u> of the project proposal to the implementation of the relevant policy or strategy. The applicants should additionally describe clearly the contribution towards the achievement of the <u>EUSDR current targets</u>, *the EUSDR Action Plan can be checked in the EUSDR website:* <u>https://danube-region.eu/wp-content/uploads/2020/04/EUSDR-ACTION-PLAN-SWD202059-final-1.pdf</u>, the targets per priority can be found on each Priority Area website. Applicants are advised to check the websites of the PAs in order to better understand how the proposal can contribute to the EUSDR (<u>http://www.danube-region.eu/about/priorities</u>). The website of each PA has the section "contact", so Applicants with specific questions have the opportunity to get in contact with the PA team.

The Applicants will have to demonstrate throughout their entire proposal that EUSDR is embedded in their proposal (at the level of needs and challenges, work plan, durability and transferability).

This can be done, for example by involving the PACs in the project meetings, workshops, pilot actions or development of relevant projects strategies/ tools etc.

Horizontal principles

The Applicants shall select the type of contribution the project proposal brings to the three horizontal principles (neutral, positive or negative). Additionally, LAs are requested to describe how the project proposal will contribute to the sustainable development or ensure the equal opportunities and non-discrimination as well as equality between men and women.

Section 4: Workplan

This section includes 3 sub-sections: Work package list, Target groups and Define periods.

Work package list

WP Management

The LA is by default the leader of WP M. The applicants shall select the partners who will be involved in the WP (i.e. all partners must be involved in this WP) and provide a description of the activities within the WP. Activities should refer to the project management and coordination, financial management and quality management.



In case the partnership decides to nominate a content LP among the ENI PPs to take over the coordination of the content development the WP Management should also contain a description of the coordination activities with the LP. This description should be included in the Summary of the WP section

Activities can be added by clicking the button *Add Activity*. Afterwards they have to indicate the title, budget, start and end date and a description of each activity and the role of the partners. Similarly the LAs can add deliverables if necessary by clicking the *Add Deliverable* button following by an indication of the title of the deliverable, a concise description, the delivery date and the quantification of the target value. Partner Reports, Project Progress Reports, Application for Reimbursements or regular reimbursements to partners shall not be listed as deliverables.

	2	CHISINAU	рр	CHISINAU	
) Logout	3	ADDD	pp	AAA	
•	Description				
	Summary description of the WP				
electronic monitoring system	Lorem ipsum dolor sit amet, consectetur a commodo consequat. Duis aute irure dolo est laborum.	dipiscing elit, sed do eiusmod tempor i r in reprehenderit in voluptate velit ess	ncididunt ut labore et dolore magna aliqua. Ut enim ad minim e cillum dolore eu fugiat nulla pariatur. Excepteur sint occaec	at cupidatat non proident, sunt in culpa qui officia deserur	aliquip ex ea ht mollit anim id 55 Characters Remaining
developed by	Activity A.M.1				
INTERACT	Activity Title Step2	Start Date Step2	End Date Step2 September Deliverable D.M.1.1		Remove
	2000 Character	2020	2022 Title Step2	Target Value	
****	Budget Step2			Delivery Mor	0.00
****		€ 0.00		2000 Characters Remaining September	•
European Regional Development Fund 4_1.1b			Description Step2	2022 🗘	
	Activity Description			2000 Characters Remaining	
	Activity Description and Role of Each PP S	tep2		2000 Chinacters Remaining	
			2000 Characters Remaining		
	Remove Activity Add Deliveration		2000 characters remaining		
(
	Add Activity				

Applicants can add the implementation WPs by clicking on the "+ New implementation" button. The implementation WP shall be named (title) in accordance with Applicant Manual and a WP Leader from amongst the partners shall be assigned. Each project shall address one single work package as defined in the Applicants Manual and Call announcement.

Partners to be involved in the respective WP shall be selected and a description of activities within the WP shall be provided.

In the **WP description section,** Applicants shall provide a summary of the work package objective and main activities.

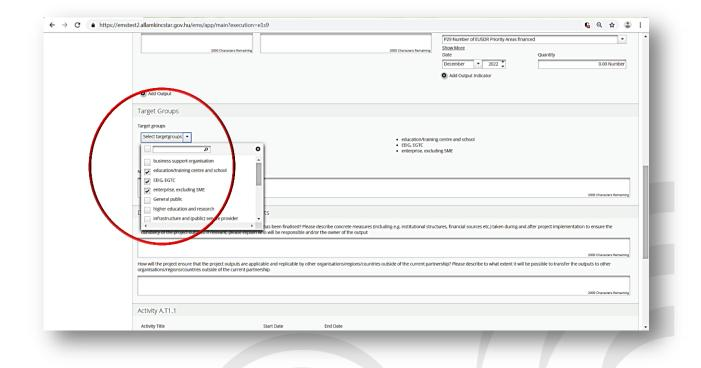


ProgrammeOutputIndicator,PO7-DocumentedLearningInteractions is mandatory

Applicants shall enter all **WP Outputs** (title) and describe them in connection to project's main and specific objectives. For each output, the corresponding Programme Output Indicator shall be selected from the drop-down menu. For details on the typology of DTP outputs, please refer to Applicants Manual. Date of delivery and target value of each output shall be indicated in the relevant fields.

Once inserted under each Implementation WP, the outputs will automatically be listed in section 1 "Project Summary".

Then, Applicants shall select the **target groups** of the Work Package from the drop down list and provide a description on how the target groups will be involved in the development of the project outputs.



Durability and transferability of outputs within the WP: the Applicants shall provide answers to the questions regarding the durability and transferability of the project outputs after the closure of the project by describing the measures to be taken during the project implementation to ensure durability of project outputs and their transferability and applicability to other organisations/ bodies/ countries. If applicable, the role of the ASPs in ensuring the durability and transferability has to be described in this section. Durability refers to the long lasting effects of the projects outputs including their further valorisation. The section should also tackle the sustainability of the project outputs and its three dimensions:

> **Financial sustainability** - financing of follow up activities, leverage of funds etc.



- Institutional sustainability "ownership" of project outputs which structures will allow, and how, the results of the project to continue to be in place after the project end?
- Political sustainability what structural impact will the project have? e.g. will it lead to improved policies, legislation, plans, codes of conduct, methods, etc.?

Transferability refers to the potential to use/ apply the outputs of the projects in other regions or in different contexts.

After filling in the target groups, Applicants can fill in the section dedicated to the **activities**. Applicants shall fill in the title of each activity, the starting and end date (please, make sure that each activity starts on the first day of the starting month and ends with the last day of the closing month), the budget of the activity and a detailed description of the activities and the role of the partners.

The description of the activities must be clear and concise and should contain the tasks that are going to be performed by the project partners. Applicants should avoid generic terms (such as concepts, definitions) or too general descriptions that do not contain a geographical and time reference. Role of each involved partner shall be also included in the description of activities. Besides the roles, tasks and responsibilities of each partner, Applicants should describe also the role of the Associated Strategic Partners. Generic descriptions: such as "all partners contribute", should be avoided, Applicants being requested to underline how each project partner is involved in each activity.

Activities can be added or removed by clicking on the "Add Activity"

or "Remove

Activity" Remove Activity button.

Examples of activity description:

Correct description: each project partner will organise two workshops for stakeholders regarding policy development in August 2020 (LP will organise the workshop in Budapest and ENI MD PP1 in Chisinau). ASP1 will provide support in the presentations and will feed back after the workshop. After the workshops the project partners and ASP1 will meet in September 2022, back to back with the project meeting and summarise in a common paper the recommendations for the next steps to be taken in enhancing the capacity of the relevant policy makers in advancing policies.

Generic description: two workshops will be organised by the PPs based on which a recommendation paper will be drafted.

Deliverables: appropriate deliverables shall be linked to each Activity providing a short description (max 250 characters) and indicating the target value and the delivery period. Deliverables will be automatically numbered and additional ones can be inserted by clicking the



"+" button. Each activity can include one or more **deliverables** (e.g. analysis report, minutes etc.) that contribute to the achievement of project outputs. In general, small steps of a single activity, such as working groups, partner meetings etc., do not need to be listed as separate deliverables, but their result should be aggregated into one deliverable, e.g. a qualitative report describing the policy initiatives in a certain field. Deliverables can be added by clicking on *"Add Deliverable"* button.

Activity Title 2000 Characters Remaining Activity budget	January • De	d Date cember • 2022 •	Deliverable D.T1.1.1 Deliverable Title	Remove Target Value 0.0
€ 0.00			2000 Characters Remainin	Delivers Month
			Deliverable Description	-
Activity Description				
Activity description and role of each PP			2000 Characters Remainin	*#
Remove Activity Add Deliverable		2000 Characters Remaining		
Add Activity				
•••••••				
Remove Workpackage				
Save				

EXAMPLE of deliverables:

The output of a thematic work package is "policy recommendations". In order to achieve this output several activities and deliverables are planned:

Activity 1: Analysis of the current policy framework

Deliverable 1: report on the current policy framework, including the gaps

Activity 2: Involvement of the policy makers through workshops

Deliverable 2: report on the outcomes of the workshops

Activity 3: Elaboration of the policy recommendations document

Deliverable: none, as the outcome of the activity is the output itself

Target groups

The target groups section is automatically filled in with the data included in the implementation WP. The LA should fill in Specification field where the type of institutions involved are to be



detailed and the target value (number of institutions / organisations of that target group) to be reached by the end of the project.

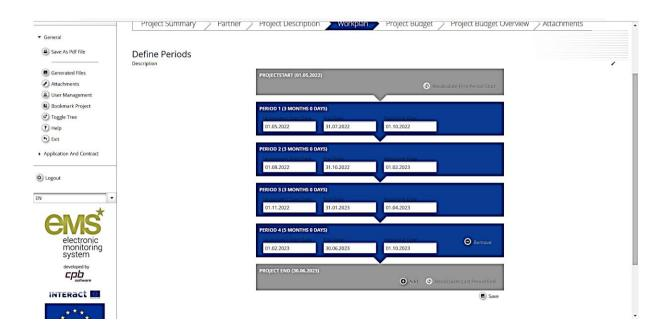
eneral		
) Save As Pdf File) Check Saved Project	Target Groups Target Groups Specification Target Value	
Generated Files Attachments	education/training centre and school 2000 Oursets familier	
User Management Bookmark Project	business support organisation 2000 Oversets Remaining 0	
Toggle Tree Help Exit	EEIG, EGTC 0	
olication And Contract	Save	
gout		
•		
electronic monitoring system		

Define periods

In this section the applicants are requested to add <u>four reporting periods</u> by pressing the Add button. After adding the four reporting periods the start date and end date for each period must be filled in as follows:

Reporting period	Reporting deadlines
1 st May – 31 July 2022	1 st November 2022
1 st August – 31 st October 2022	1 st February 2023
1 st Nov. 2022 -31 st Jan 2023	1 May 2023
1 Feb. – 30 th June 2023	1 st October 2023





SECTION 5 - Project Budget

In order to fill-in the partner budget section, Applicants **first** have to fill-in the following sections of the application form:

- Section A "Project summary"
- Section B "Project partners"
- Section D "Work plan", including define periods

<u>Partner budget</u>: Each partner budget can be defined by clicking on the *Define budget* button:



Save As Pdf File Check Saved Project							
	Partner L	ist					
Generated Files Project History	Number ≎	Name ≎	Nationality ≎	Inside Programmearea	Abbreviation \$	Role ≎	Budget
Attachments User Management Bookmark Project	1	Lorem ipsum	ÖSTERREICH	Yes	AAA	Lead Partner	Define Burget Define Contribution
) Toggle Tree) Contacts) Help) Export Budget	2	Lorem Ipsum	ÖSTERREICH	Yes	BBB	Project Partner	Define Budget Define Contribution

Opening up the budget of LP / PPs the amounts defined in the first step will be visible, which shall be revised so to define the LP / PP budget in all details per WP / BL / period.

As a first step, in order to allow the flat rates for staff costs (if applicable) and / or office and administration to be selected the LA shall tick the *Budget Flat Rate* box and then also the relevant box(es) for flat rate staff and / or flat rate office.

Save As Pdf File			m (LP)		
					_
Check Saved Project	Budget Flatrate			Select budget flat rates	
Generated Files	Budget Flatrate	J		0	J
Project History	Flatrate Staff	<			
Attachments	Flatrate Office		S	Select Flat rate Staff/ Office 20%/15%	
User Management	✓ 15.00% 🗘				
Bookmark Project	Recalculate Budget	N			
🖻 Toggle Tree					
Contacts	Budget budgetlin	e - period			
? Help	Budgetline	Wp M - Management edited	Wp T1 -	Sum	
• Exit	Staff costs	€ 3,000.00	€ 0.00	00 € 3,000.00	
Management	Office and administration	€ 450.00	€ 0.00	00 € 450.00	
	Travel and accomodation	€ 2,000.00	€ 0.00	00 € 2,000.00	
Logout		€ 0.00	€ 0.00	00 <mark> </mark>	
	External expertise and services		€ 0.00	00 € 0.00	
		€ 0.00	0.00		
	services		~	00 €0.00	
ews [*]	services Equipment Infrastructure and	€ 0.00	€ 0.00		

Following that, LAs can insert the budget by clicking on the pencil corresponding to each WP/ budget line.



Bookmark Project	✓ 15.00% C								
Toggle Tree	(Recalculate Budget								
7) Help	C. Hearts and Ber								
• Exit	Budget budgetline	e - period							
Application And Contract	Budgetline	Subbudgetline	Wp P - Preparation	Wp M - Mana	gement	Wp T1 - Lorem ipsum	Wp I1 - Lorem ipsum	Wp C - Communication	Sum
Management	Staff costs	Staff costs	€ 0.	00 (15,200.00	€ 19,000.00	€ 6,000.0	€ 10,000.00	€ 50,200.00
		Sum	€ 0.	00 0	E 15,200.00	€ 19,000.00	€ 6,000.0	€ 10,000.00	€ 50,200.00
Logout	Office and administration	Office and administration	0.	00	€ 2,280.00	€ 2,850.00	€ 900.0	0 € 1,500.00	€ 7,530.00
		Sum							
<u> </u>	Travel and accomodation	Travel and accomodation	0			Tick to i	include the	budget amou	ints
		Sum							
CIVIS	External expertise and services	External expertise and services			E 50,000.00	€ 60,000.00	9	€ 40,000.00	€ 167,500.00
electronic monitoring		Sum	€ 17,500.		E 50,000.00	€ 60,000.00	€ 0.0		€ 167,500.00
system	Equipment 🔶	Laptop 🖉 🖲			€ 1,000.00			~	
developed by		Laboratory		00 🕢	€ 0.00	2	9	€ 0.00	
		Sum	€ 0.	00	€ 1,000.00	€ 5,000.00	€ 0.0	€ 0.00	€ 6,000.00
0.000	Infrastructure and works	Infrastructure and works		00 🕢	€ 0.00 (⊘ € 30,000.0	© ⊘ € 0.00	€ 30,000.00
INTERACT		Sum	€ 0.	00	€ 0.00	€ 0.00	€ 30,000.0	€ 0.00	€ 30,000.00
	Net Revenue	Net Revenue		00 🕢	€ 0.00 (€ 0.00		€ 0.00	€ 0.00
* *		Sum	€ 0.	00	€ 0.00	€ 0.00	€ 0.0	0.00€	€ 0.00
* *	Sum		€ 17,500.	00 6	8 93,480.00	€ 116,850.00	€ 36,900.0	€ 61,500.00	€ 326,230.00
* * *	Budget budgetline	- workpackage							
European Regional Development Fund 4_1.1b	Budgetline	Subbudgetline	Period 0 P	eriod 1	Period 2	Period 3 Per	riod 4 Period 5	Sum	
	Staff costs	Staff costs	€ 0.00	€ 50,200.00	€ 0.	.00 € 0.00	€ 0.00 €	0.00 € 50,200.00	
		Sum	€ 0.00	€ 50,200.00	€0.	.00 € 0.00	€ 0.00 €	0.00 € 50,200.00	

Each PP / WP / BL budget item amount is to be defined by detailing the amounts along those periods in which the respective costs are planned to be <u>spent and reported</u>, while the unit type and Comment columns are to be left blank:

Period	Unit Type		Total	\wedge	Comment
	Select One Staff Type	•		€ 0.00	
Period 1 - 01.05.2020 - 31.10.2020	Select One Unit Type	-		€ 0.00	h.
	Select One Staff Type	-			
Period 2 - 01.11.2020 - 30.04.2021	Select One Unit Type	-		€ 0.00	h
	Select One Staff Type	-	-		
Period 3 - 01.05.2021 - 31.10.2021	Select One Unit Type	-		€ 0.00	6.
	Select One Staff Type				
Period 4 - 01.11.2021 - 30.04.2022	Select One Unit Type	-		€ 0.00	les
	Select One Staff Type				
Period 5 - 01.05.2022 - 31.10.2022	Select One Unit Type	-		€ 0.00	1.

For the Equipment budget line the applicants will have to define each equipment item to be purchased within the project in the corresponding WP by clicking on the button next to the *Equipment* title, indicating in brackets the number of items and how it/they will be used for the related project activities.



Bookmark Project	Flatrate Office											
oggle Tree	Recalculate Budget											
kit	Budget budgetlir	e - period										
cation And Contract	Budgetline	Subbudgetline		Wp P - Pre	paration	Wp M - Mana	gement \	Wp T1 - Lorem ipsum	Wp I1 - Lorem	ipsum	Wp C - Communication	Sum
gement	Staff costs	Staff costs			€ 0.00	€	15,200.00	€ 19,000.00	€	6,000.00	€ 10,000.00	€ 50,200.00
		Sum			€ 0.00		15,200.00	€ 19,000.00	€	6,000.00	€ 10,000.00	€ 50,200.00
but	Office and administration	Office and administration			€ 0.00		E 2,280.00	€ 2,850.00		€ 900.00	€ 1,500.00	€ 7,530.00
		Sum			6.0.00			€ 2,850.00		€ 900.00	€ 1,500.00	€ 7,530.00
*	Travel and accomodation	Travel and accomodation	Update	Subbudg	getline F	or Equipn	ient ×	€ 30,000.00	۲	€ 0.00 (€ 10,000.00	€ 65,000.00
		Sum	Descriptio	on				€ 30,000.00		€ 0.00	€ 10,000.00	€ 65,000.00
	External expertise and services	External expertise and ser							€ 40,000.00	€ 167,500.00		
electronic monitoring		Sum						€ 60,000.00		€ 0.00	€ 40,000.00	
system	Equipment	Laptop						€ 0.00	~	€ 0.00 (
developed by	4	Laboratory	B Save (Changes	Exit Cha	inges		€ 5,000.00	<u> </u>	€ 0.00 (
CPD		Sum	-		-			€ 5,000.00		€ 0.00	€ 0.00	€ 6,000.00
	Infrastructure and works	Infrastructure and works		۲	€ 0.00	0	€ 0.00	€ 0.00		0,000.00 (€ 0.00	€ 30,000.00
iteract 🛄		Sum			€ 0.00		€ 0.00	€ 0.00	€3	0,000.00	€ 0.00	€ 30,000.00
***	Net Revenue	Net Revenue			€ 0.00	0	€ 0.00 (⊘ € 0.00		€ 0.00 (€ 0.00	€ 0.00
* *		Sum			€ 0.00		€ 0.00	€ 0.00		€ 0.00	€ 0.00	
7 F	Sum			(17,500.00	c	93,480.00	€ 116,850.00	€3	6,900.00	€ 61,500.00	€ 326,230.00
ean Regional Development Fund	Budget budgetlin	e - workpackage										
4_1.1b	Budgetline	Subbudgetline		Period 0	Peri	od 1	Period 2	Period 3 Pe	riod 4 Per	iod 5	Sum	
	Staff costs	Staff costs		(E 0.00	€ 50,200.00	€ 0.	00 € 0.00	€ 0.00	€ 0.0	0 € 50,200.00	
		Sum		6	E 0.00	€ 50,200.00	€ 0.	00 € 0.00	€ 0.00	€ 0.0	€ 50,200.00	

Budget line infrastructure and works is not eligible in the ENI call.

After defining the budget, Applicants have to *Define the contribution*:

General	Projec	t Summary 🔷 Partne	Project Description	Vorkplan	Project Budget	Project Budget Overview	Attachr	nents
Check Saved Project Generated Files	Partr Numb	Not applicable		Nationality \$	Inside Programmearea	Abbreviation ¢	Role \$	Budget
Project History Attachments User Management	1	Lorem ipsum	ÖSTERREICH					Define Budget Define Contribution
Bookmark Project Toggle Tree Contacts Help	2	Lorem lpsum	ÖSTERREICH		Yes	888	Project Partner	Define Budget

Under this section, two tables are available. The first one presents the overall programme cofinancing and the partner contribution according to the applicable co-financing rate (automatically filled-in by the system), while the second one refers to the partner co-financing sources and is to be filled in by the applicant.



Applicants will have to define their contribution (co-financing) by indicating the amounts that are public and/ or private (by clicking on *Create Partner Contribution* button) and/ or automatic public (by clicking on *Create Partner Contribution* button). Please note that "automatic public" stands for "state contribution" relevant for BG, HU and RO PPs. Please, check the national co-financing systems in the following link: <u>http://www.interreg-danube.eu/relevant-documents/programme-main-documents</u> (section Other relevant documents).

Check Saved Project							
check saved Project		Amount	Cofinancing Rate				
Generated Files	Program Cofinancing	€ 2,725.00	50.00 %				
Project History	Partner Contribution	€ 2,725.00					
	Partner Total Eligible Budget	€ 5,450.00					
Attachments							
Jser Management							
Bookmark Project	Source Of Contribution	n					
Toggle Tree							
Contacts	Source Of Contribution	Legal Status			Amount	Options	
Help	Source Of Contribution	Legal Status	% % of Total	Partner Contribution	Amount	Create Partner Contribution	
Exit	Lorem ipsum	public		0.00 %	€ 0.00		
nagement	corentipount					-	
Benene		private	•	0.00 %	€ 0.00	Delete Contribution	
gout		automatic public	•	0.00 %	€ 0.00	Delete Contribution	
	Sub Total Public Contribution	Sub Total Public Contribution			€ 0.00		
•	Sub Total Automatic Public Co	ontribution		0.00 %	€ 0.00		
	Sub Total Private Contributio	n		0.00 %	€ 0.00		
	Total				€ 0.00		
electronic	Total Target Value				€ 2,725.00		
monitoring	Total Public Expenditure				€ 2,725.00		
system	Save						
developed by	<u> </u>						

SECTION 6 – PROJECT BUDGET OVERVIEW

Section F of the application form provides the following set of predefined project budget overview tables, automatically filled in by the system:

- > Per partner and source of financing
- Per partner/per budget line
- Per partner/per period
- Per partner/per WP
- Per work package/per budget line
- Per work package/per period

These overview tables are exportable to an Excel file and no data is to be entered in this section.

SECTION 7 – ATTACHMENTS

Applicants shall upload all the mandatory annexes to be submitted with the AF (e.g. Partnership Agreement, Co-financing Declarations, State Aid Declarations, Lead Partner Confirmation; International Organisation Declarations and ASP Declarations are to be submitted only if applicable).



Submission of the application form

Before the final submission of the application form the applicants have to save the final version of the application form as pdf file.

In case of successful submission the AF has "Subm" status in DTP eMS.